

navcenter@salemstate.edu Phone: 978.542.8000

Fax: 978.542.8520

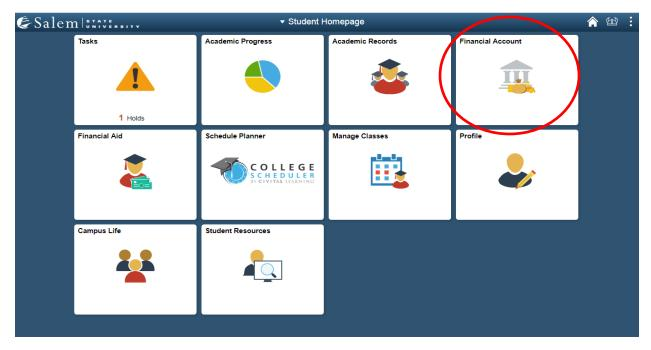
Student Navigation Center

How to: "Waive Out" or "Enroll In" Health Insurance

1. Log into Navigator.

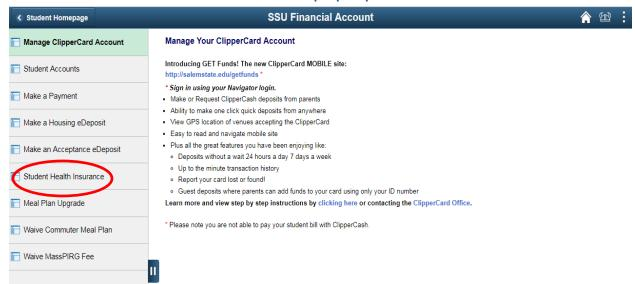


2. Once at the Student Homepage, click on "Financial Account".



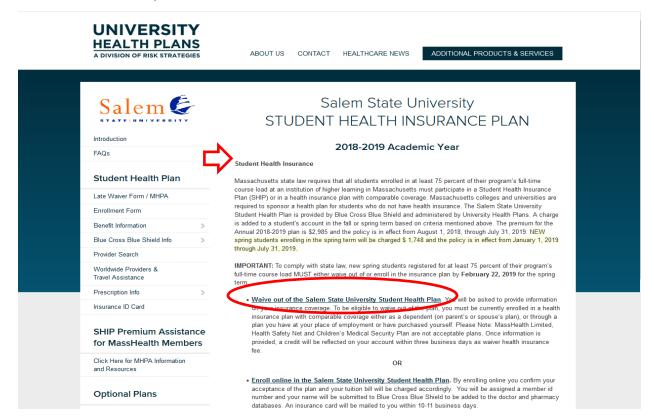
3. Next, click on "Student Health Insurance".

Note: Please make sure that pop-up windows are not blocked.

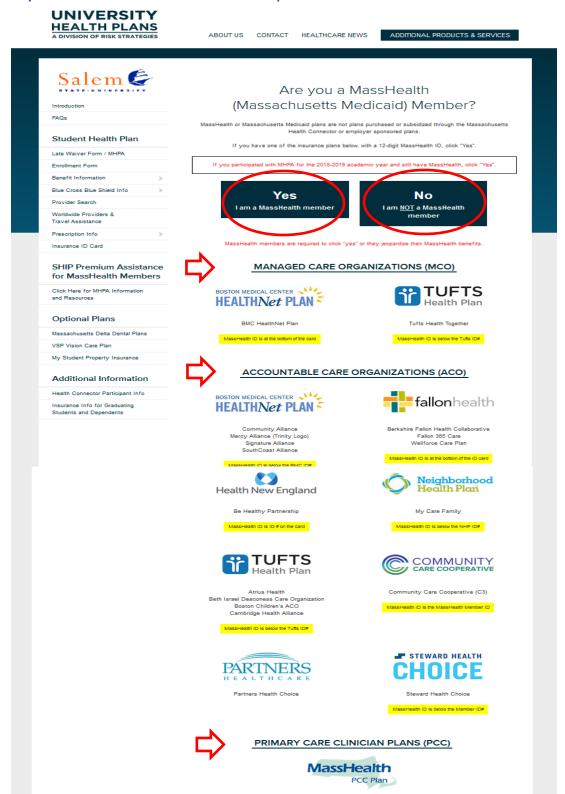


The "University Health Plans" page will pop-up in a new tab. If you would like to "Waive Out" of the University Health Plan, please follow steps 4-7. If you would like to "Enroll In" the University Health Plan, please proceed to steps 8-10.

4. "Waive Out": After reading the Student Health Insurance information, click on the link to "Waive out of the Salem State University Student Health Plan".



5. Confirm or deny your MassHealth (Massachusetts Medicaid) membership by clicking on the "Yes" or "No" button. If you are unsure if you are a member or not, please first review the organizations and plans listed on the page. If you are a member in any of the organizations listed, please click "Yes" to confirm your MassHealth membership.



6. Read the information provided about the Annual Waiver Form. If you are eligible to continue, please enter your date of birth (i.e. 05/09/1999), and your student ID number (i.e. S0123456). Then, click "Continue".

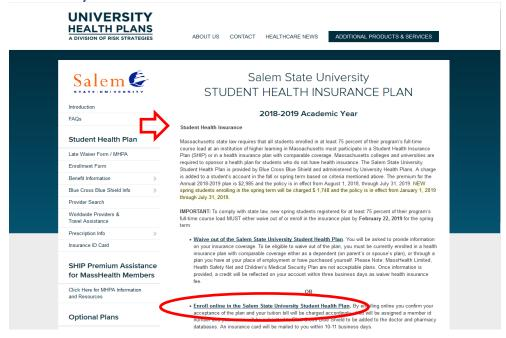
Salem &	SALEM STATE UNIVERSITY
STATEIUNIVERSITY	STUDENT HEALTH INSURANCE PLAN
Introduction	2019-2020 POLICY YEAR
FAQs	
	Annual Waiver Form
Student Health Plan	Massachusetts Law requires that all students need to be enrolled in a health insurance plan while attending college.
Waiver Form / MHPA	Students are not required to enroll in the Student Health Insurance Plan made available through the college if they can document proof of other comparable coverage by completing the online Waiver Form below.
Enrollment Form	If the student is a minor, then the parent or guardian must complete this form.
Benefit Information	NOTE: ALL INTERNATIONAL STUDENTS ARE REQUIRED TO ENROLL IN THE STUDENT HEALTH INSURANCE
Blue Cross Blue Shield Info	
Provider Search	
Worldwide Providers & Travel Assistance	The waiver deadline is September 27, 2019. The following students cannot waive the Student Health Insurance Plan:
Prescription Info	
Insurance ID Card	 International students Students with Health Safety Net, MassHealth Limited or Children's Medical Security
SHIP Premium Assistance for MassHealth Members	 Students with travel insurance; and Students with foreign-based insurance If you have any question about the waiver process, please contact University Health Plans at 800-437-6448 or by email at info@univhealthplans.com.
Click Here for MHPA Information and Resources	To continue the waiver process, you will need your Student ID number, which can be found on your tuition bill,
Optional Plans	preceded by the letter "S" (example: S0123456). This ID number is not your social security number or your Connect Card number.
Massachusetts Delta Dental Plans	Please be sure to include an "S" at the beginning of your Student ID. It should be an "S" followed by 7 digits.
VSP Vision Care Plan	date of birth: (MM/DD/YYYY)
My Student Property Insurance	student ID:
Additional Information	Continue
Health Connector Participant Info	
Insurance Info for Graduating	

7. Enter your existing insurance information to complete the waiver form. After submitting your current information, ensure you waived out of the student health insurance plan successfully by reaching the confirmation page and checking your billing statement. Students may submit a copy of their insurance card during the waiver process, but it is not required.

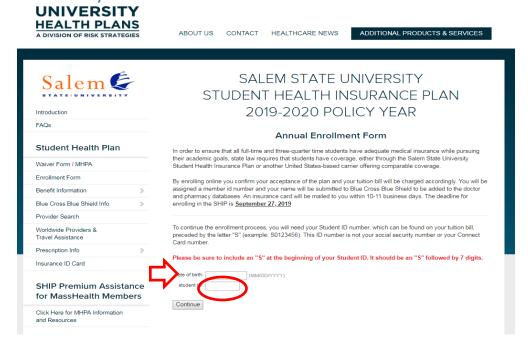
*Your submission of the waiver form *is not* an official confirmation waiver. Please check your billing activity to see that the health insurance charge has been deducted within 24-48 business days, confirming your successful waiver.

Note: International students with comparable health insurance coverage may waive SSU's Blue Cross Blue Shield Insurance plan. Upon submission of the waiver form, your waiver will be reviewed, and you will receive follow-up from info@univhealthplans.com within 3-4 business days confirming if it is approved, denied or if additional information is needed.

8. **"Enroll In":** After reading the Student Health Insurance information, click on the link to "Enroll online in the Salem State University Student Health Plan".



9. Read the "Annual Enrollment Form" information, then, enter your date of birth (02/06/2000) and your student ID number (i.e. S0123456).



- 10. After completing step 9, ensure you enrolled in the student health insurance plan successfully by reaching the confirmation page.
 - *Your submission of the enrollment form *is not* an official confirmation of enrollment. Please check your email for communication from University Health Plans that you have been successfully enrolled.